

Acute and Chronic Diarrhea among Hospitalized infants aged (1-12) months Ageel Abbas Noaman

Acute and Chronic Diarrhea among Hospitalized infants aged (1-12) months

Ageel Abbas Noaman

Assistant lecturer

Nursing department

Technical Institute/ Baquba

Abstract

The study aims to determine the relationship of acute and chronic diarrhea with some of child' characteristics as age, gender, feeding type as well as to find out the relationship between diarrhea (acute and chronic) and Nutritional status of hospitalized infants aged (1-12) months in Al- Batool Teaching Hospital for Maternity and Children from 1st of November 2011 till the 1st March 2012. A total of 85 hospitalized infants aged (1-12) months presented with diarrhea. About(51.76%) of cases affected with acute diarrhea and (48.24%) of cases affected with chronic diarrhea. The present study showed that male children (55.06%) affected with acute and chronic diarrhea were more than that of female children with no significant difference. More than one half of the study sample (52.94%) affected with acute and chronic diarrhea were ranging between (1 - 6) months with no significant difference. The results of this study showed that half of the study sample affected with acute and chronic diarrhea were bottle fed infants with no significant difference. Finally the results of the study found that majority of cases affected with acute diarrhea were well- nourished infants as compared to those affected with chronic diarrhea were malnourished infants with a highly significant difference.

Key words: Acute diarrhea, Chronic diarrhea, Feeding, Malnutrition.

Vol: 10 No:1, January 2013 1 ISSN: 2222-8373



Acute and Chronic Diarrhea among Hospitalized infants aged (1-12) months Aqeel Abbas Noaman

الاسهال الحاد والمزمن عند الاطفال الرضع الراقدين في المستشفى بعمر (1-12) شهر

عقيل عباس نعمان مدرس مساعد قسم التمريض المعهد التقني / بعقوبة

الخلاصة

تهدف الدراسة الحالية الى تحديد علاقة الاسهال الحاد و المزمن مع بعض الخصائص المتعلقة بالطفل الرضيع كالعمر و الجنس ونوع الرضاعة المقدمة للطفل بالإضافة الى ايجاد العلاقة بين حالة الاسهال سواء كان حاد او مزمن مع الحالة التغذوية للطفل الرضيع. طبقت الدراسة على عينة من الاطفال الرضع بعمر (1-12) شهر في مستشفى البتول التعليمي للولادة و الاطفال منذ الاول من تشرين الثاني 2011 و لغاية الاول من اذار 2012. وكان العدد الكلي للعينة 85 طفل رضيع راقدا في المستشفى بسب الاصابة بالإسهال. اظهرت الدراسة الحالية ان (51,76%) من الاطفال الرضع كانوا مصابين بالإسهال المزمن . نسبة الاصابة بالإسهال الحاد و المزمن مصابين بالإسهال المزمن . نسبة الاصابة بالإسهال الحاد و المزمن كانت اكثر عند الذكور (6,55%) من الاناث مع عدم ايجاد علاقة ذات معنى احصائي. ايضا اثبت هذه الدراسة ان اكثر من نصف عينة الدراسة (52,94%) أعمار هم كانت تتراوح بين (1-6) أشهر مع عدم ايجاد ارتباط ذا معنى احصائي. لقد لوحظ ان اغلب الاطفال الرضع في عينة الدراسة كانوا معتمدين على الرضاعة الاصطناعية و لم تثبت الدراسة عن ايجاد ارتباط ذا معنى احصائي بين الاصابة بالإسهال الحاد او المزمن مع نوع الرضاعة الخاصة بالطفل الرضيع بعمر (1-12) شهر. اخيرا لقد تبين من هذه الدراسة بأن اغلب الحالات المتأثرة بالإسهال الحاد هم الاطفال الذين يتمتعون بحالة غذائية جيدة . بالمقارنة مع اولئك المتأثرين بالإسهال المزمن فهم كانوا مصابين بسوء التغذية مع وجود علاقة ذات ارتباط معنوي عالى بين الاسهال المزمن و سوء التغذية.

الكلمات المفتاحية: - الاسهال الحاد ,الاسهال المزمن, ألرضاعة , سوء التغذية.

Vol: 10 No:1, January 2013 2 ISSN: 2222-8373



Acute and Chronic Diarrhea among Hospitalized infants aged (1-12) months Ageel Abbas Noaman

Introduction

Diarrhea remains a leading cause of death in children younger than five years around the world. A recent report estimated nearly 2 million children die every year from diarrhea, of which more than half of the episodes are exacerbated by undernutrition (1). Although young infants have fewer episodes of diarrhea per year than older infants and children, they more quickly develop dehydration and have higher rates of case fatality than older children; diarrhea remains a leading cause of death in non breast-fed infants (1). Diarrhea has many definitions but in epidemiological studies it is defined as a passage of three or more loose of watery stool in 24 hours period. It may be acute watery (which is usually less than 14 days) most of them usually last up to 7 days without visible blood. Persistent or Chronic diarrhea are defined when the duration of diarrhea lasts for more than two weeks (3). A persistent diarrhea may begin as watery or as dysentery, it may lead to weight loss and if looses of stool is big enough, it may cause dehydration (2). Diarrheal morbidity remains unchanged and accounts for as much as 30% of hospitalizations (4) On the other hand, persistent diarrhea is still a major problem and associated with strong negative impact on nutritional status. The interaction between diarrheal diseases and nutritional status are complex and synergistic (4). Factors that increase the risk of diarrhea include failing of breast feeding exclusively for the 1st 4 months of life, offering bottle feeding with breast feeding or bottle feeding alone, with poor sterilization of the bottle and the milk, poorly stored milk and food at hot days, the use of contaminated water for preparation of milk and food (5). The mother should be advised to breast feed her baby for 2 years to reduce the risk of diarrhea (5). Malnutrition especially sever one increase the duration of diarrhea and leads to persistent diarrhea (6). Under weight children (<80%) of their expected weight and marsmus (< 60%) of expected weight, Kwashiorkor (60%-80%) of the expected weight with edema all found to be associated with persistent diarrhea (6). Regarding the age, the most common episodes occurred in the 1st 2 years of life and it highest in the 6-11 months age group (2). Persistent diarrhea seriously affects nutritional status, growth, and intellectual function.

Meeting these challenges is profoundly important, particularly in developing countries (2). The aim of the study is to determine the relationship of acute and chronic diarrhea with some



Acute and Chronic Diarrhea among Hospitalized infants aged (1-12) months Aqeel Abbas Noaman

of child's characteristics as age, gender, feeding type as well as to find out the relationship between diarrhea (acute and chronic) and Nutritional status of hospitalized infants aged (1-12) months.

Patients and Methods

A prospective study was conducted in Al- Batool Teahing Hospital for Maternity and Children from the 1st of November, 2011 to the 1st of March, 2012. A sample of 85 infants aged (1-12) months complaining of diarrhea was collected randomly from pediatric wards in the hospital.

The Data were collected by direct interviewing of every child's mother via a using a simple questionnaire containing some of questions about child's age, gender, type of current feeding, duration of diarrhea, number of diarrheal episodes as well as weight scale for each infants. The diagnosis of diarrhea was recorded from patient's records. Weight of the infant was recorded at the time of data collection. Infants were weighed with minimal clothes. The World Health Organization's definition of diarrhea as three or more loose stools per day was used (7).

All the statistical analysis were done by using pantium-4 computer through the SPSS (Version 14) to analyzing data. The statistical data analysis was done by using **Chi-square** (χ^2 **. test)** for testing the contingency coefficient (causes correlation ship). The 0.05 level of significance was used as a criterion to determine if there was a significant difference between state of diarrhea (acute or chronic) and any of infant characteristics. The weight for age Z-score categories was done according to WHO criteria, between (\geq -1 to \leq +1 Z scores) is within normal (Well-nourishment), below the line -2 Z score is underweight, below the line -3 Z score is severely underweight (Malnourishment) (8,9).

Results

The present study shows that infants affected with acute diarrhea (51.76%) were more slightly than those affected with chronic diarrhea (48.24%) as shown in figure (1). And more



Acute and Chronic Diarrhea among Hospitalized infants aged (1-12) months Aqeel Abbas Noaman

than one half of the study sample (52.94%) were fell within (1-6 months) age group and the rest (47.06%) were fell within (7-12 months) age group and as shown in figure (2).

Regarding the gender distribution, figure (3) shows that higher percentage of the study sample were males and they accounted for (55.29%).

Table (1) shows that higher rate (52.3%) of infants affected with acute diarrhea, their ages were ranging between (7-12) months. As compared to infants affected with chronic diarrhea, the higher rate (58.5%) was among those aged (1-6) months, and the results did not indicated a significant difference (p > 0.05).

This study shows that there was no statistically significant difference between males and females in proportions affected with acute diarrhea (47.7% vs. 63.4%) and chronic diarrhea (52.3% vs. 36.6%) with no significant difference (p > 0.05) as shown in table (2).

The present study showed that more than one half (50.6%) of patients with diarrhea whether acute or chronic have received bottle feeding alone. As compared to (17.6%) of infants with acute or chronic diarrhea have received mixed feeding and results of the study did not indicated a significant difference (P > 0.05), and as shown table (3).

Relative to relationship between nutritional status and state of diarrhea (acute or chronic). Table (4) shows that highest percentage (66.7%) of acute diarrhea cases were well-nourished infants. As compared to chronic diarrhea cases, majority of them (70.6%) were malnourished infants, and the results of study indicated a highly significant difference (P=0.001).

Vol: 10 No:1, January 2013 5 ISSN: 2222-8373



Acute and Chronic Diarrhea among Hospitalized infants aged (1-12) months Aqeel Abbas Noaman

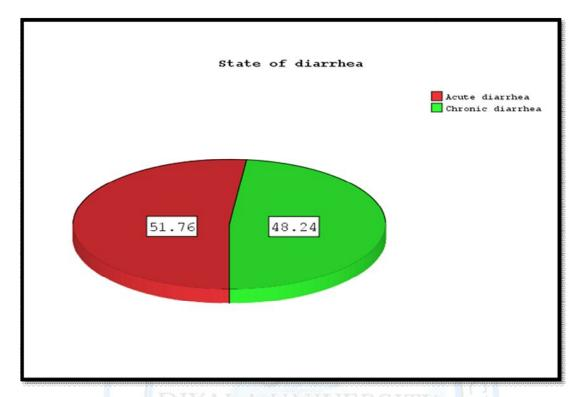


Figure (1): Distribution of the study sample according to state of diarrhea

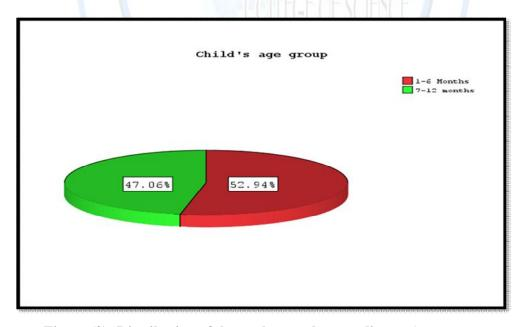


Figure (2): Distribution of the study sample according to Age groups



Acute and Chronic Diarrhea among Hospitalized infants aged (1-12) months Aqeel Abbas Noaman

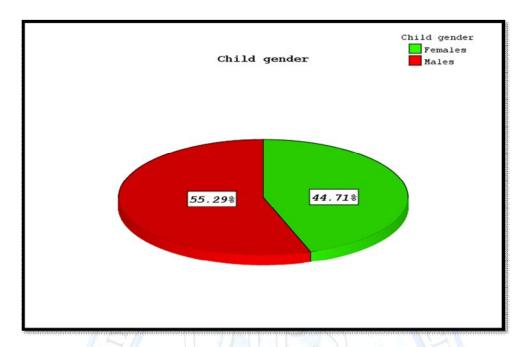


Figure (3): Distribution of the study sample according to Gender

Table (1): Relationship between state of diarrhea and child's age

A go guoun	State of diarrhea				Total	
Age group	Acute diarrhea		Chronic diarrhea		No.	%
	No.	%	No.	%		
1-6 Months	21	47.7	24	58.5	45	(52.9)
7-12 Months	23	52.3	17	41.4)	40	(47.1)
Total	44	100	41	100	85	(100)

P= 0.108 (NS); NS= non significant



Acute and Chronic Diarrhea among Hospitalized infants aged (1-12) months Aqeel Abbas Noaman

Table (2): Relationship between state of diarrhea and child's gender

	State of Diarrhea				Total	
Child's gender	Acute diarrhea Chronic dia		diarrhea	No.	%	
	No.	%	No.	%		
Males	21	47.7	26	63.4	47	55.3
Females	23	52.3	15 _F	36.6	38	44.7
Total	44	100	41	100	85	100

P=.108 (NS); NS= non significant

Table (3): Relationship between state of diarrhea and feeding type

	State of Diarrhea				Total	
Type of	Acute diarrhea		Chronic diarrhea		No.	0/0
current feeding	No.	%	No.	%		
Breast feeding	18	40.9	9	22	27	31.8
Bottle feeding	19	43.2	24	58.5	43	50.6
Mixed feeding	7	15.9	8	19.5	15	17.6
Total	44	100	41	100	85	100

P=.170 (NS); NS= non significant



Acute and Chronic Diarrhea among Hospitalized infants aged (1-12) months Aqeel Abbas Noaman

Table (4): Relationship between state of diarrhea and Nutritional status

N4-:4:1	State of diarrhea					Total	
Nutritional status	Acute (liarrhea	Chronic diarrhea		No.	%	
	No.	No.	No.	%			
Well nourished	34	66.7	17	29.4	51	60	
Malnourished	10	33.3	24	70.6	34	40	
Total	44	100	41	100	85	100	

P=.0001 (HS); HS= high significant

Discussion

Diarrheal diseases remain the main cause of childhood mortality and morbidity in developing countries, although diarrheal deaths have significantly declined in recent years mostly due to the success in the implantation of oral rehydration therapy (ORT) as the principle treatment (10). In present study, most of infants affected with acute and chronic diarrhea fell within (1-6 months) age group, this comparable to study done by Al- Mayahi and Saleem (2005) (4) they found that the highest incidence of diarrhea was among infants aged (1-6) months. In current study, the rate of diarrhea was higher in male than in female children, this agreeing with other studies (11,12). In this study, most of patients with chronic diarrhea were less than 6 months of age. Reversibly most of patients with acute diarrhea were aged (7-12) months. These differences among infants less than 6 months with chronic diarrhea may be due to less capability of responding to infection because of age-related immunologic deficiencies. Also, longer lasting episodes of chronic diarrhea in this group may be explained by the differences in the diarrheal pathogens between younger and older children (13). Younger infants are more susceptible to infections with bacterial and parasitic pathogens that are responsible for majority of prolonged episodes of diarrhea (14). Child age was not significantly associated with the rate of diarrhea in the present study, this was shown in study



Acute and Chronic Diarrhea among Hospitalized infants aged (1-12) months Ageel Abbas Noaman

done by Henrique and Nuno, in Portugal (2003) (15). No significant difference between male and female children was shown in this study, this was agrees with Al Mayahi and Saleem study (2005) (4). But was disagree with Calistus and Alessio study in Thailand (2006). A Whereas there was a significant association between child's gender and diarrhea among studied children (16). This suggests that cultural factors or discriminate care seeking thresholds may be responsible for these differences (17). The current study showed that giving bottle feeding alone or with breast feeding increases the rate of having acute or chronic diarrhea and this was shown in study conducted by Molbak et al (1997) (12). In present study, there was no a significant difference between feeding type and state of diarrhea (acute or chronic).

This was comparable with Al Mayhi and Saleem study (4). About one third (31.8%) of diarrhea patients were breast fed and this may be explained by that actually most of these patients are not exclusively breast fed, and they may receive some additional water and rice water which acts as a vehicle for transmission of infection and this may explain the lack of complete protection of breast feeding against acute and chronic diarrhea in study cases. William et al found that exclusive breast-feeding was present only for 1.5 months. Therefore, breast-feeding is continued but other liquids or semisolids diet were introduced (13). The current study showed that most of acute diarrhea cases (66.7%) were among well nourished infants, this percentage was comparable with study done by Vinodini (1985), whereas (63.6%) of the incidence of acute diarrhea was among well children (\geq 90% of standard body weight) (18). This may be due to early diagnosis of acute cases of diarrhea and early admission the child to hospital to replace the lost fluids and starting with suitable treatment. As compared to chronic diarrhea cases, majority of them (70.6%) were malnourished infants and there was a highly significant relationship between chronic diarrhea and malnutrition.

This finding was comparable in retrospective study conducted by Reynaldo et al, whereas (23%) of Filipino children were mildly undernourished, (32.3%) were moderately undernourished and (28.7%) were severely undernourished, the total percentage of those malnourished affected with chronic diarrhea was (84%) (19). Because of persistent diarrhea is part of a vicious cycle between nutrition, poverty, poor hygiene, environmental contamination, inappropriate feeding



Acute and Chronic Diarrhea among Hospitalized infants aged (1-12) months Aqeel Abbas Noaman

practices and early weaning (20). But disagrees with a study done by Masayo et al in Vietnam (2010). Whereas the relationship was not observed. Since the incidence of diarrhea of has seasonal variation and the survey of Masayo et al was conducted in May (21).

Conclusions

- 1. No significant relationship was found between diarrhea (Acute and Chronic) and child's age, gender and feeding type.
- 2. A significant relationship was found between chronic diarrhea and malnutrition (low weight for age).

Recommendations

- 1. Health education is needed to increase awareness of health professionals and public about diarrhea specially in our society and give the mothers advice about proper way of sterilization of bottles and equipments of baby.
- 2. Train all health care staff in skills necessary to implement proper breast feeding.

References

- Christa L. Fischer Walker, Zulfiqar A. Bhutta, Nita Bhandari, Telahun Teka, Farhana Shahid, et al. Zinc Supplementation for the Treatment of Diarrhea In Infants in Pakistan, India and Ethiopia. J Pediatr Gastroenterol Nutr. 2006 Vol. 43, No. 3, September: 357
- Adel A. Al-Badri, Makaei A.F. Al Ammary, Ghazwan G.Al-Badawi and Shehab A.Al Azawi. Relation between Behavioral Factors, Malnutrition and Persistent Diarrhea in Children Under Two Years of Age: A Hospital Study, J Fac Med Baghdad. 2007. Vol. 22 49, No. 1: 22-23
- 3. Indian Academy of Pediatrics. Chronic and Persistent Diarrhea in Infants and Young Children: Status Statement. Indian Pediatrics. 2011; Vol.48 (17): 37
- 4. Al-Mayahi H.T and Saleem M.B. Diarrheal diseases among hospitalized children of less than two years of age, The Medical Journal of Basrah University. 2005 Vol. 23, No.1.P:1

Vol: 10 No:1, January 2013 11 ISSN: 2222-8373



Acute and Chronic Diarrhea among Hospitalized infants aged (1-12) months Aqeel Abbas Noaman

- 5. Snider JD. Dietary protein sensitivity, it is an important risk factor for persistent diarrhea. Acta Paediat. 1992;381:78-81
- 6. Bhandari N, Sazawal S, Clemens J and Kashyap D. Association between diarrhea disease and nutritional decline. Implication for an empirically validated definition of persistent diarrhea: case control study. Br J Trop Pediatr 1994:41-43.
- 7. World Health Organization. Manual for Treatment of Acute Diarrhea. WHO, CDD. 1984, Rev.1, P: 80
- 8. World Health Organization. Report of expert committee in physical status, the use and interpitration of anthropometry. WHO Report series. 1995; p: 854.
- 9. www. Who.int / child growth / standards/ en / index. Html.
- 10. Alam NH and Ashraf H. Treatment of infictious diarrhoea in children. Pediatr Drugs. 2003; 5 (3): 151-65.
- 11. Melo MCN, Taddei JAC, Diniz-Santos DR, Vieira C, Carneiro NB, et al Incidence of diarrhea in children living in urban slums in Salvador, Brazil. Brazilian J Infect Dis. 2008, 12 (1): 89-93.
- 12. Molbak K, Jensen H, Ingholt L and Aaby P. Risk Factors for diarrheal disease incidence in early childhood: A community cohort study from Guinea-Bissau. Am J Epidemiol. 1997, 146(3): 273-282.
- 13. William CH, Robert HG and Robert EB. Effects of nutritional status on diarrhea in Peruvian children. J Pediat. 2002; 140: 210-216.
- 14. Black RE. Therapeutic and preventive effects of zinc on serious childhood infectious disease in developing countries. AMJ Clin Nutr. 1998; 68: 4765-4795.
- 15. Henrique Barros and Nuno Lunet. Association between child-care and acute diarrhea: a study in Portuguese children. Rev Saúde Pública 2003. 37(5): 607
- 16. Calistus Wilunda and Alessio Panza. Factors Associated with Diarrhea among children less than 5 years old in Thailand: A secondary analysis of Thailand multiple cluster survey 2006. J Health Res 2009, 23 (suppl): 2
- 17. Jeffrey A. Tornheim, Ayub S. Manya, Norbert Oyando, Stewart Kabaka, Ciara E. O'Reilly, et al. The epidemiology of hospitalization with diarrhea in rural Kenya: the

Vol: 10 No:1, January 2013 12 ISSN: 2222-8373



Acute and Chronic Diarrhea among Hospitalized infants aged (1-12) months Aqeel Abbas Noaman

- utility of existing health facility data in developing countries. International Journal of Infectious Diseases. 2010, 14: 503
- Vinodini Reddy. Relationship between diarrhea and malnutrition. Indian J Pediatr. 1985,
 No 418: 464
- 19. Reynaldo D. Doria, Minda M. Abad, Judith Bello, Romualdo R. Reyes and Eleanor S. Costibolo. Chronic Diarrhea in Infancy and Childhood: A Five Year Retrospective Study. Phil J Microbiol Infect Dis. 1985; 14(2):65-75
- 20. Johanna Chritina De Lance. Factors contributing to malnutrition in children 0-60 months admitted to hospital in the northern cape. A dissertation submitted to faculty of Health Sciences, University of the Free State Bloemfontein South Africa for the degree of master in Dietetics. 2010: 27
- 21. Masayo Nakamori1, Nguyen Xuan Ninh, Nguyen Cong Khan, Cao Thu Huong, Nguyen Anh Tuan, et al. Nutritional status, feeding practice and incidence of infectious diseases among children aged 6 to 18 months in northern mountainous Vietnam. The Journal of Medical Investigation Vol. 57, 2010: 55

Vol: 10 No:1, January 2013 13 ISSN: 2222-8373